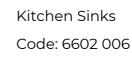
OUTLINE GUN METAL







DETAILS

Coloring	Gun Metal
Edge/Installation Type	Flush-mount Top-mount
Material	AISI 304 stainless steel
Texture	Brushed in line
Base	90 cm
Dimensions	873x513 mm
Standard fittings	Fixing hooks, gasket, drain, overflow and siphon, boxed packing
Mixer holes	2 standard holes - 3rd hole on request
Built-in hole	View technical data sheet

Drainer	No		
Number of bowls	1 bowl		
Waste fitting	3,5" drain		
EQUIPMENT			

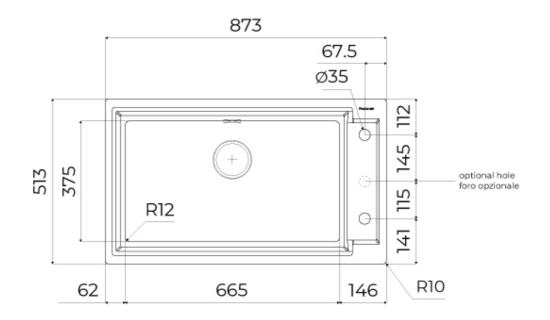
8407 120 - Space Push automatic waste fitting 8100 606 - Black grid 8100 607 - Black grid

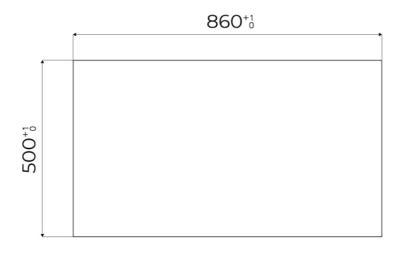
FEATURES

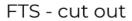
Deep bowls	This bowls reach an important depth, over 20 cm, thanks to the advanced production technology, that can be offer great capiency and practicity in all the washing operations.
High thickness	1mm thick steel. A significant thickness, which guarantees the maximum sturdiness and durability.
Perimetral overflow	The overflow is always a security on the Foster sinks that prevents the overflow of water in case of oversights. The perimeter drain solution improves aesthetics thanks to its square and essential shape.
Small radius	Bowls with squared shapes with a modern design and an increased capacity, for a minimal aesthetics connected with an extreme practicity.
Space waste fitting	The elegant SPACE steel cap closes the drain and leaves no visible residues collected in the basket below. Space also has a small footprint and allows the optimal use of the under-sink compartment.

TECHNICAL DATA














GALLERY















EQUIPMENT



Black Grid

Black Grid



Space Push Gun Metal automatic waste fitting

OPTIONAL ACCESSORIES





Stainless steel perforated tray



Stainless steel basket

Stainless steel Plate rack

RECOMMENDED PAIRINGS



OP GUN METAL satin



OUTLINE GAS - GUN METAL