



Sink KE - R15

Kitchen Sinks Code: 2152 850



DETAILS

Edge/Installation Type	Undermount
Finish	Foster brushed
Material	AISI 304 stainless steel
Texture	Foster brushed
Base	40 cm
Dimensions	310x440 mm
Standard fittings	Fixing hooks, gasket, drain, overflow and siphon, boxed packing
Mixer holes	No standard holes
Built-in hole	View technical data sheet

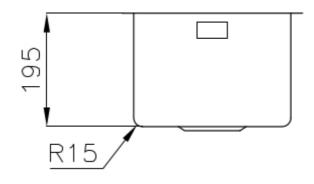


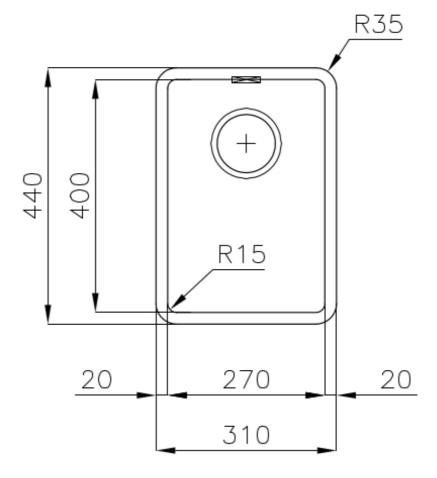
Drainer	No
Width	31 cm
Bowl dimension	270x400mm
Number of bowls	1 bowl
Waste fitting	3,5" drain
FEATURES	
Basket 3,5" waste fitting	The drain is equipped with a large 3.5" drain, with the practical basket cap that prevents the discharge of solid parts.
High thickness	Imm thick steel. A significant thickness, which guarantees the maximum sturdiness and durability.
Perimetral overflow	The overflow is always a security on the Foster sinks that prevents the overflow of water in case of oversights. The perimeter drain solution improves aesthetics thanks to its square and essential shape.
Small radius	Bowls with squared shapes with a modern design and an increased capacity, for a minimal

aesthetics connected with an extreme practicity.

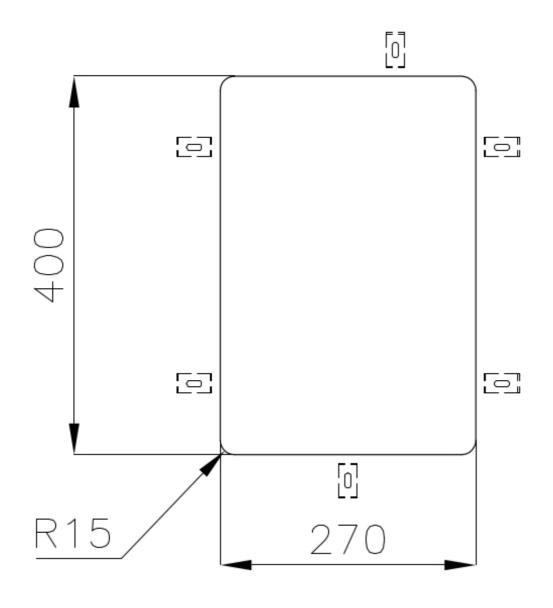
TECHNICAL DATA

Foster ==





Foster ==



Cut out size Dimensioni per foratura top

GALLERY





OPTIONAL ACCESSORIES







HPDE Chopping board



Stainless steel plate rack

RECOMMENDED PAIRINGS



Mixer Tap Camillo



Mixer Tap Lorenzo



OPTIONAL AUTOMATIC WASTE FITTINGS



Automatic waste fitting



Space automatic waste fitting



Space automatic waste fitting



Space Light automatic waste fitting



Space Milano automatic waste fitting



Space Push automatic waste fitting