



### **Professional series Cooktop** 5 burners Flush mount

Gas cooktops

Code: 7245 962

AISI 304 Stainless steel Satin finish Enamelled cast iron grids Solid metal knobs Gas taps with safety valves



#### **DETAILS**

Finish	Foster brushed
Material	AISI 304 stainless steel
Series	Professional
Texture	Satin
Dimensions	34 <sup>3/8</sup> × 20 <sup>3/16</sup>
Kind of Edge	1 mm – flush edge
Installation	Flush-mount or overmount
Flush-mount cut-out	See cut-out drawing



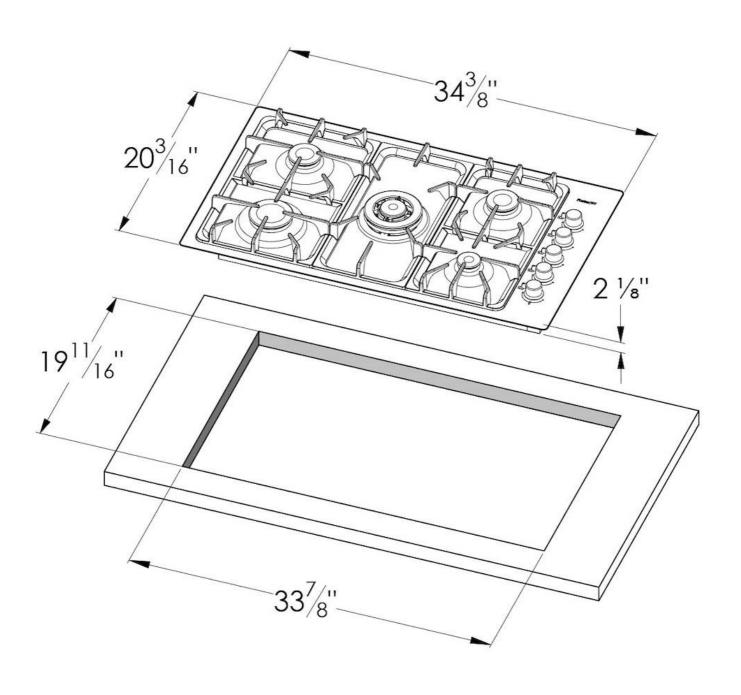
Overmount cut-out	33 <sup>7/8</sup> " x 19 <sup>11/16</sup> "
Grids	Enamelled cast iron
Cooktop controls	Knobs
Knobs	Solid Metal
Safety	Safety valves
Total power Btu/h	31,600 Btu
Burners	5
Triple crown	11,000 Btu/h
Rapid	7,600 Btu/h
Semirapid	5,100 (2x) Btu/h
Auxiliary	2,800 Btu/h
Simmer ring	1
Simmer Rate	900
Technical requirements	
Electrical supply	120V 60Hz



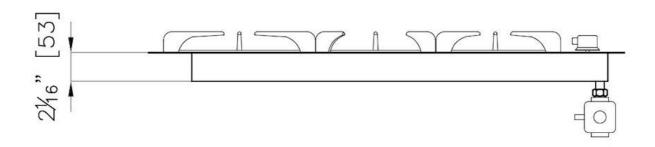
Gas std setting	Natural Gas
LP Gas conversion	Kit for all burners included
Notes:	The accessory 9601 668 (CAST IRON WOK SUPPORT) can only be fitted on the Rapid burner.
FEATURES	
Under-knob ignition	The utmost freedom of movement with electronic under-knob ignition, a common feature of all models that allows a one-hand ignition of the burner.
Special burners	Many Foster hobs are equipped with special burners, with two or three rings of fire that greatly increase the power delivered and the heated surface. In the DUAL models the two fire crowns also have independent ignition, making these burners perfect for both intensive and delicate cooking.
Safe cooking	All Foster cooker hobs are equipped with safety valves. They shut off the gas supply very quickly if the flame accidentally goes out.
Cast iron grids	Cast-iron is the ideal material for an hob grid, this due to the manifold properties characterising it: high heat capacity that improves cooking performance; high weight and stability that improve safety; sturdiness that preserves the hob's original aspect over time; easy cleaning.

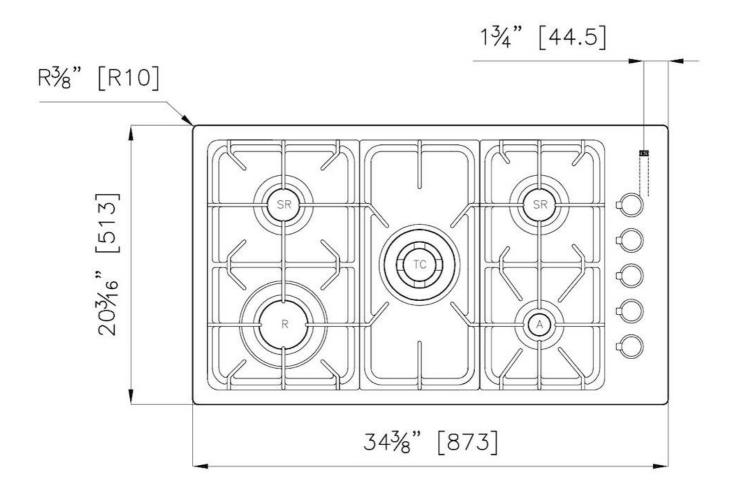
### **TECHNICAL DATA**

# Foster ==

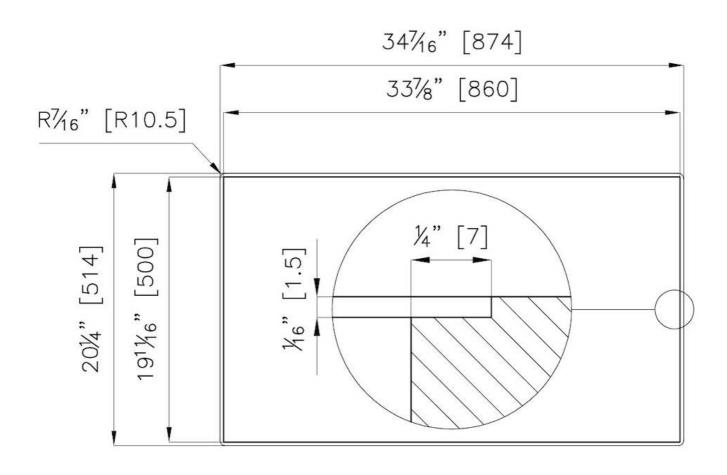


## Foster ==





### Foster ==



flush-mount cut-out size

### **GALLERY**





### **OPTIONAL ACCESSORIES**



Cast iron wok support

### **RECOMMENDED PAIRINGS**



KE Sink 30" x 18" – U/M



Cuneo Hood